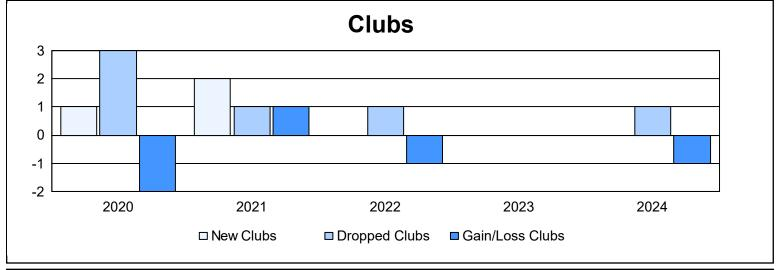
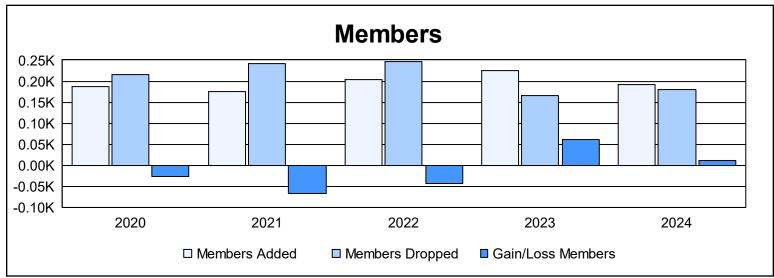
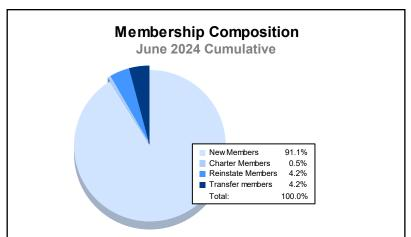
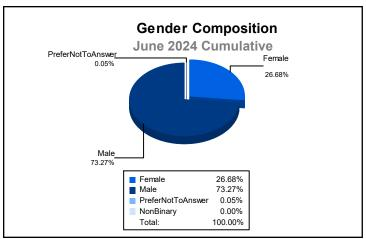
District 1 J As of June 2024 Cumulative

Year	New Clubs	Dropped Clubs	Gain/ Loss Clubs	New Members	Charter Members	Reinstate Members	Transfer Members	Total Member Added	Total Members Dropped	Gain/ Loss Members
2019-2020	1	3	-2	147	23	8	10	188	215	-27
2020-2021	2	1	1	120	42	3	9	174	241	-67
2021-2022	0	1	-1	183	2	11	8	204	247	-43
2022-2023	0	0	0	208	0	5	12	225	165	60
2023-2024	0	1	-1	174	1	8	8	191	180	11
Average	1	1	-1	166	14	7	9	196	210	-13









MBR0065 Page 2 of 2 8/14/2024 5:23:18PM